


ENHANCING CLINICAL PATHOLOGY EFFICIENCY

The Role of Instrument Manager in Epic Beaker Integration with Third-Party Middleware Solutions

Dan Zimmerman, *Data Innovations* Ron Lum, *Scripps Health*



The views and opinions expressed in this presentation are those of the speakers and do not necessarily reflect the views or positions of any entities they represent.

RON LUM BEAKER ENTERPRISE ARCHITECT

- Data Innovations experience 13+ years at two separate organizations
- Currently at Scripps Health in San Diego
 - Scripps has been a Data Innovations customer since 2015 as a new Beaker installation
- History 33 years of experience in Laboratory Information Systems
 - Systems
 - Sperry Agnew punch cards
 - Meditech ALL disciplines
 - Cerner Classic
 - Lab Vision
 - Eclipsys Lab
 - Cerner Millenium
 - Beaker CP, Beaker AP
 - Committees
 - Partnership council Information Services Chair
 - Point of Care
 - PACS
 - Technical
 - Business Cases
 - SBAR
 - Written RFP for LIS systems








- How do you engage the user community to be better stewards of the software they select?
- How do you engage the Instrument vendor community to work together with each other to benefit the clients?

KEY DEFINITIONS/CONCEPTS



INSTRUMENT MANAGER

Lab-wide vendor-neutral middleware provided by Data Innovations


THIRD PARTY MIDDLEWARE

 Middleware provided by the instrument vendor outside of the Beaker/Instrument Manager relationship

THIRD PARTY MIDDLEWARE

WHAT DOES IT DO?

- Provides communication between
 - Beaker
 - Robotics / Track
 - Instrumentation
- Can create processes / rules to managed specimens (Beaker Functionality)
 - Specimen Routing
 - Critical
 - Delta checks
 - Processing errors
 - Quality Control
 - Downtime reporting
 - Specimen Analytics



THIRD PARTY MIDDLEWARE

- Can it replace the Laboratory Information System (Beaker)?
- At what cost?
- Is it user friendly?
- What added value does it provide?
- Does it provide the right fit for the organization?

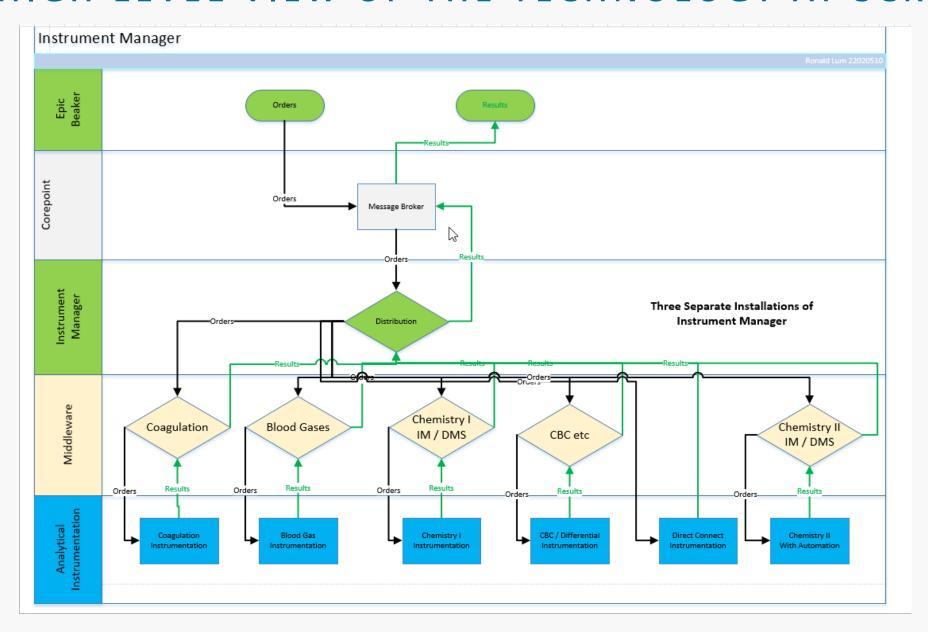


HIGH LEVEL VIEW OF THE TECHNOLOGY AT SCRIPPS



- LIS: EPIC BEAKER
- INSTRUMENT CONNECTIVITY: INSTRUMENT MANAGER
 - IM modules Pass Through
 - Upgrade to Version 9
 - Moving Averages
- THIRD-PARTY MIDDLEWARE:
 - CBC etc
 - Coagulation
 - Chemistry I
 - Blood Gases
 - Chemistry II

HIGH LEVEL VIEW OF THE TECHNOLOGY AT SCRIPPS



THE PROBLEM

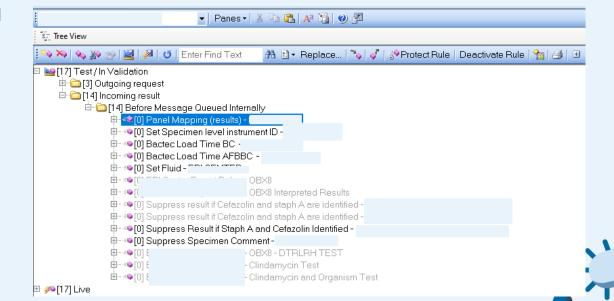


WHEN CLINICAL LABS HAVE REDUNDANT TECHNICAL COMMUNICATION, THEY ARE:

- Spending money on redundant technology
- Adding complexity with more points of failure
- Utilizing inefficient processes and non-revenue generating activities

MICROBIOLOGY

- MICROBIOLOGY ORDERS AND RESULTS ARE PROCESSED THROUGH THE MIDDLEWARE
 - Blood Culture Incubation
 - Organism Identifications
 - Sensitivities



Supplemented with Beaker functionality

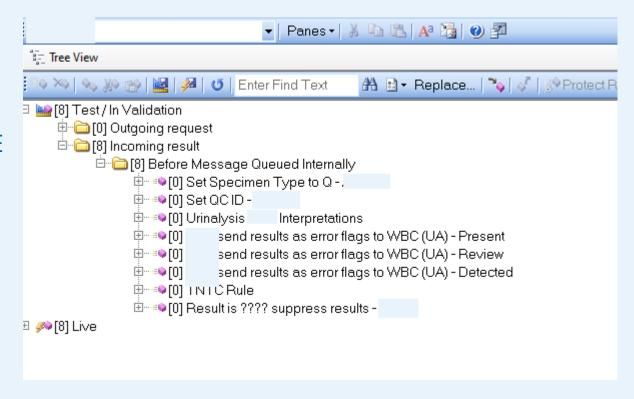


COAGULATION

- WORKFLOW IS MANAGED IN THE LIS (BEAKER)
 - Leverage LIS functionality
 - Vendor proposed alternative solution.
 - Beaker User community workflow
 - Instrument Manager played an important role in accomplishing this task
 - User community no longer log into the application at all.

URINALYSIS MACROSCOPIC, MICROSCOPIC

- CONTAINS PROCESSING RULES WITHIN THE SOFTWARE.
- PRIOR TO EPIC THE LAB STAFF WORKED WITHIN THE MIDDLEWARE TO RELEASE RESULTS TO SUNQUEST
 - Workflow was not user friendly with low acceptance by the lab
- WITH BEAKER/IM ALL RULES AND FUNCTIONALITY ARE TRANSFERRED TO EPIC.
 - Maintaining same functionality with greater user acceptance.
 - Instrument Manager Rules



BLOOD GASSES

- SOLICITED WORKFLOW USING SPECIMEN ORDERS WITH AUTO RECEIVE
- WORKFLOW IS MANAGED IN THE LIS (BEAKER)
- LEVERAGE LIS FUNCTIONALITY
 - Vendor propose alternant solution
 - Beaker User community workflow
 - Instrument Manager played an important role in accomplishing this task through rules and conditions to meet the LIS requirements and getting the results to the patient's chart in a timely fashion.

```
▼ | Panes ▼ | 🐰 🛅 🖺 | 🗚 🥞 | 🕢 💯
Tree View
🎨 🛰 | 🦠 🐞 | 🂆 | 💆 | 💆 | Enter Find Text 💮 👫 🛅 🕶 Replace... | 🍫 | 🗳 | 🔊 Protect Rule | Deactivate Rule | 🕍 | 🥞 | 🗷 🗇 | 🛣 🕒 | 🐠 🛣 📳
[34] Test / In Validation
   😑 🧀 [13] Outgoing request
          □ □ [13] Before Message Sent to this Connection
                🗎 \Rightarrow [0] Beaker Orders I
                ⊕ = [0] Set Fluid to Arterial -
                   [0] Set Fluid to Venous -
                   [0] Set Fluid to Capillary -
                   [0] Set Fluid to Cord Arterial -
                   [0] Set Fluid to Cord Venous -
                   [0] Set Fluid to Dialysate -
                ⊕ ■ [0] Beaker Orders Whole Blood Arterial -
                ⊞ = ● [0] Beaker Orders Whole Blood Venous
   = [21] Before Message Queued Internally
                ⊕ ⇒ [0] Set fluid code "ST" to Fluid code "0" for Blood -
                ⊕ ■ [0] Set error codes and suppress test comments - I
                🖶 👒 [0] Suppress all test comments
                ⊕ □ [0] Arterial unable to calculate -
                🗎 👒 [0] Venous unable to calculate -
                   [0] Capillary unable to calculate
                   [0] Anion Gap unable to calculate -
                                       - pH below linearity
                ⊕ ■ [0] Add test comment for blank resutls - I

    Blood Gas Arterial Cord - set result for HCO3-

    Blood Gas Arterial Cord - set result for BASE EXCESS / DEFICIENCY

                                        -Blood Gas Venous Cord - set result for HCO3-
                                        -Blood Gas Venous Cord - set result for BASE EXCESS / DEFICIENCY

    Blood Gas Capillary - set result for HCO3-

                ⊕ [0]

    Blood Gas Capillary - set result for BASE EXCESS / DEFICIENCY

                ⊕ (0)

    Blood Gas Arterial - set result for HCO3-

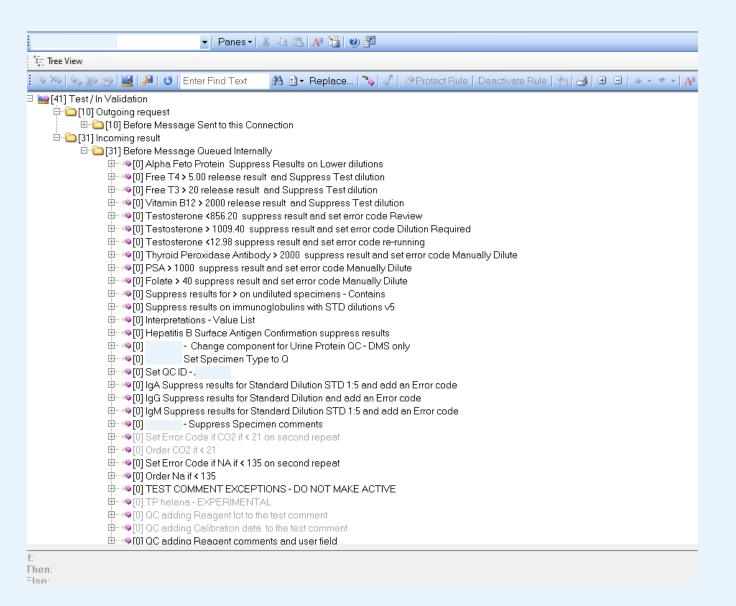
                                        Blood Gas Arterial - set result for BASE EXCESS / DEFICIENCY
```

CHEMISTRY I

- INSTRUMENT MANGER TO INSTRUMENT MANAGER CONNECTION
 - ORDERS AND RESULTS ARE PROCESSED WITH SPECIMEN ROUTING
 - Direct connections for 2 Instruments
 - Chemistry modules connect to Chemistry I Instrument Manager
 - Automation DMS
 - 4 Instruments
 - Scripps Instrument Manager / Chemistry I Instrument Manager (Governance)
 - Results are suppressed if analytical conditions results fail
 - Advanced rules for repeats, error codes, comments
- WORKFLOW IS MANAGED IN THE LIS (BEAKER)
- LEVERAGE LIS FUNCTIONALITY
 - Vendor proposed alternative solution
 - Beaker User community workflow
 - Instrument Manager played an important role in accomplishing this task

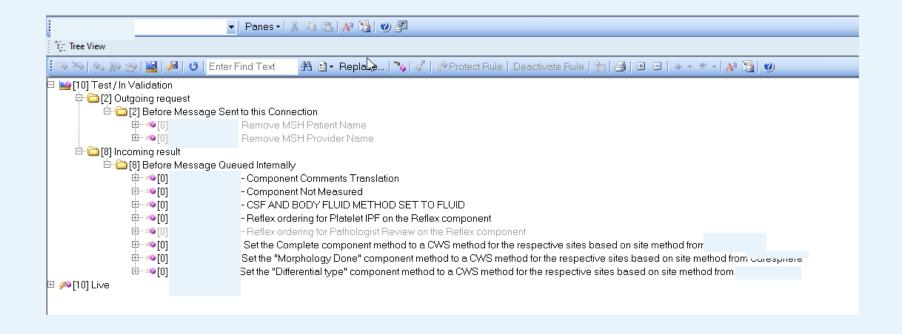
CHEMISTRY I

Chemistry I



HEMATOLOGY

- WORKFLOW IS MANAGED IN THIRD PARTY APPLICATION
- THE ONLY APPLICATION DEPLOYED BY SCRIPPS LABORATORY WHERE THE CLINICAL LABORATORY SCIENTIST (CLS) DOES NOT OPERATE DIRECTLY IN EPIC BEAKER.
- INTERFACE ERRORS HAVE BEEN IDENTIFIED IN THE INTEGRATION WITH EPIC. . Follow up processes and non-revenue generating activities



SOLUTION



• INSTRUMENT MANAGER'S BEAKER DRIVER IS A POWERFUL TOOL

- WRITING RULES IN INSTRUMENT MANAGER TO BRING TOGETHER THE DATA FROM DISPARATE SYSTEMS
 - Leveraging results messages as released from the instrument

HISTORICALLY

- Legacy LIS interface drivers had limited functionality
- Instrumentation had limited reporting parameters

CURRENT

- Instrumentation has come a long way from just releasing a numeric result.
- More complex data is released by the instrumentation which can be captured and parsed out enabling the administrator to create complex rules to supplement the LIS and **Autoverification**

- Keys
 - Error codes
 - Dilutions
 - Calibrations
 - Reagents etc



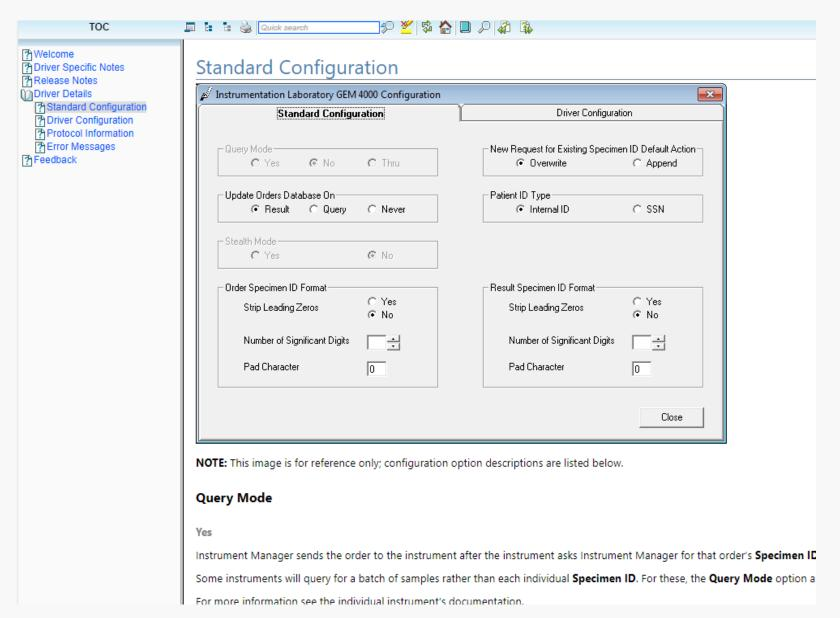
INSTRUMENT MANAGER DATA INNOVATIONS



• IF THE INSTRUMENT CAN SEND IT, INSTRUMENT MANAGER CAN CAPTURE IT.

• THIS IS WHERE THE STRENGTH OF INSTRUMENT MANAGER COMES INTO PLAY AND ALLOWS US AS CLIENTS TO MINIMIZE THE USE OF MIDDLEWARE SOLUTIONS.

SOLUTION



SOLUTION

```
Test Data:
Test Code = '1534098'
Result = '139'
Units = \frac{\text{Immol/L}}{\text{L}}
 Error Code(s) = 'Hef0,lef0,Tef0,ef0'
 Test Dilution = '1.0'.
 Result Date/Time = '3/31/2024 | 12:06:41 PM'
Besult Status = "V"
Reference Range = '-'
 Test Code Sub ID = '1230100076'
 Test Instrument ID = MCHA1
 Test Name = 'Na+'
 Error Name(s) = 'Hef0,lef0,Tef0,ef0'
 Reagent Lot = '42356180'
 Reagent Shelf Expiration Date/Time = '4/9/2024 | 10:08:02 AM'
 Electrolyte Reference Fluid Lot = 'R1953'
Wash Fluid Lot = 'K1974'
 Calibration Date/Time = '2/6/2024 10:58:10 AM'
Calibration Status = 'N'
 Result Started Date/Time = '3/31/2024 | 12:03:20 PM'
 Test Patient Reference = '4528893'
 Test Purge Date = '3/31/2024'
 Test Requested Date/Time = '3/31/2024 | 11:53:20 AM'
 Test Requested Date = '3/31/2024'
 Test Object Archive Object ID = '27010540ll10'
 Generation Number = '35'
 Test First Query to IM Date/Time = '3/31/2024 | 12:03:36 PM'
 Test Last Query to IM Date/Time = '3/31/2024, 12:03:36 PM'
IM Result Date/Time = '3/31/2024 | 12:10:53 PM'
 Test Collection Date/Time = '3/31/2024 | 11:38:09 AM'
 Date/Time used for Previous Patient Results = '3/31/2024 | 11:38:09 AM'
```

THE RESULTS



- What happens:
 - Utilize the KISS principle
 - Finding the best fit for the organization
- Create an understanding around:
 - A robust Laboratory Information System
 - LIS functionality
 - Integration between Beaker and Instrument Manager
 - Instrument Manager's potential
 - Instrumentation and or Third-Party vendor proposed solutions
 - Expectation and Goals of the Laboratory

THE RESULTS



- WHEN CLINICAL LABS USE ONE TRULY VENDOR-NEUTRAL MIDDLEWARE TO ELIMINATE TECHNOLOGICAL REDUNDANCIES, THEY CAN:
 - Save money on redundant technology
 - Save time with efficient processes and able to focus on revenue generating activities
 - Save time on training with standardization of technology and processes
 - Save on IT resources required to support multiple systems/applications
 - Leverage the LIS and EMR for future enhancements/improvements

MIDDLEWARE: FUTURE



URINALYSIS
 PLATFORM WITH
 DIGITAL IMAGING
 FOR MICROSCOPIC
 EXAMINATIONS



- ORTHO DIAGNOSTICS
 - 3rd Instrument Manager with Robotics



 MICROBIOLOGY – LABORATORY AUTOMATION



- DIGITAL IMAGING
- A1



My experience with Data Innovations Instrument Manager has been exceptionally good. I think Instrument Manager is worth its weight in gold. It provides a lot of technical solutions that are above and beyond the basics. There are a lot of tools in IM that people are not always leveraging or understanding. I still don't understand them all.

EXPANDING ON THE SOLUTION



- HOW DO YOU ENGAGE THE USER COMMUNITY TO BE BETTER STEWARDS OF THE SOFTWARE THEY SELECT?
 - It's important for clinical users to be educated and engaged with the health system's technical infrastructure and the clinical needs to support patient care.
- HOW DO YOU ENGAGE THE INSTRUMENT VENDOR COMMUNITY TO WORK TOGETHER WITH EACH OTHER TO BENEFIT THE CLIENTS?
 - Make your voice heard with your vendors!
 - Implement the model
 - Customer feedback

QUESTIONS



What questions do you have?